Summary Analysis - March 2018

Electricity Supply Monitoring Initiative (ESMI) is a program being implemented by Prayas (Energy Group). It aims to improve transparency and provide evidence based feedback about the quality of electricity supply. Under ESMI, specially designed, mobile data enabled monitors are being deployed at each location and supply quality data is published daily at watchyourpower.org. ESMI was selected as a finalist for Google Impact Challenge, India, 2013, given to NGOs using technology for social impact. It was launched in March 2015 and currently covers over 55 districts across India.

This report presents a summary analysis of supply quality data from 202 locations (60 Rural and 142 Urban) for March 2018. This analysis covers three main parameters of supply quality: i) no supply hours, ii) number of interruptions, and, iii) evening hours of supply. The analysis is carried out for mega cities, other cities and rural areas. See notes at the end for more details and explanation.

In March 2018

ESMI locations experienced outages for more than 15 hours

33%

ESMI locations experienced more than 30 interruptions, each greater than 15 min

ESMI locations experienced average daily outage of 30 min or more during evening hours

Map showing expanse at

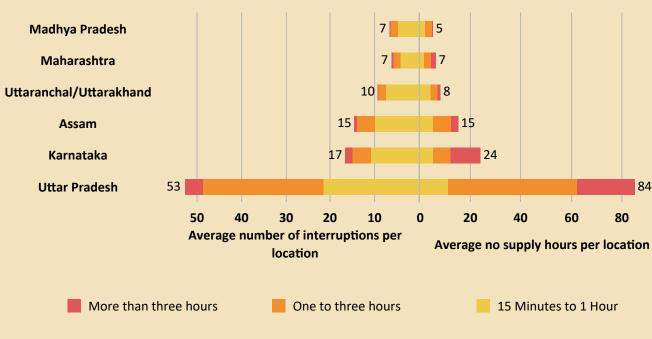
current ESMI district level

Supply Quality in Mega Cities - March 2018

	Average number of interurptions per location			
Megacity	ESMI locations	Short - 15 min to hour	Long - 1 hour and more	Average no supply hours per location
Pune	7	2	1	2
Hyderabad	7	4	1	3
Chennai	9	4	2	7
Bengaluru	5	14	6	18

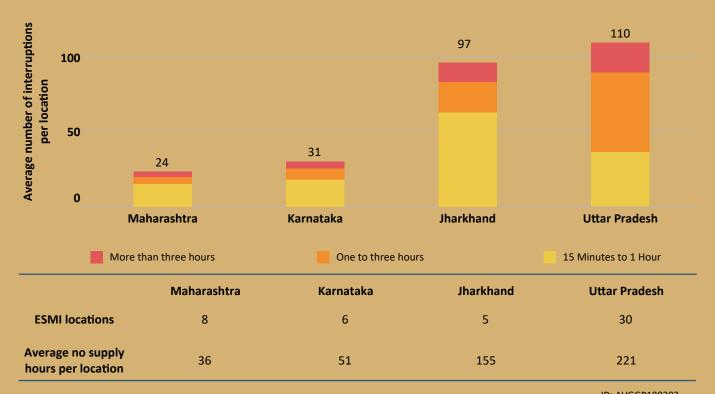
ID: AVGMC180301

Supply Quality in Other Cities - March 2018



State	Towns covered	ESMI locations
Madhya Pradesh	2	9
Maharashtra	11	21
Uttaranchal/Uttarakhand	2	4
Assam	1	6
Karnataka	4	10
Uttar Pradesh	16	31

Supply Quality in Rural Areas - March 2018



ID: AVGGP180303

ESMI Locations Receiving Entire Six Hours Of Evening Supply

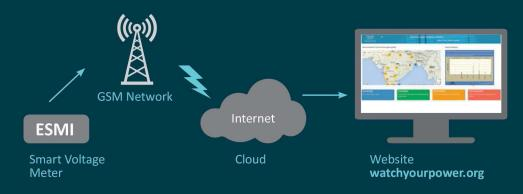






Evening supply hours considered is between 5 p.m. to 11 p.m. and this analysis ignores upto 2 hours of total evening supply interruptions during the month.

ID: AVGEHS180304



Notes:

- · Analysis in this report covers locations with more than 90% data availability during the month
- Urban locations are State Capitals, District Headquarters and Other Municipal Areas.
- Mega Cities are urban locations as defined by Central Electricity Authority (typically with population more than 20 lakh)
- Other cities are urban locations that are not mega cities
- Rural areas are those governed by Gram Panchayats (village councils)
- Agricultural locations covered under ESMI are excluded from this analysis
- · Analysis, except evening hours of supply, consider interruptions of more than 15 minutes.

Electricity Supply Monitoring Initiative

www.watchyourpower.org esmi@prayaspune.org



www.prayaspune.org/peg